
RX10KFIS

Flush Mount Lift Rack

HUNTEREngineering Company.

SPECIFICATIONS



RX10KFIS Shown

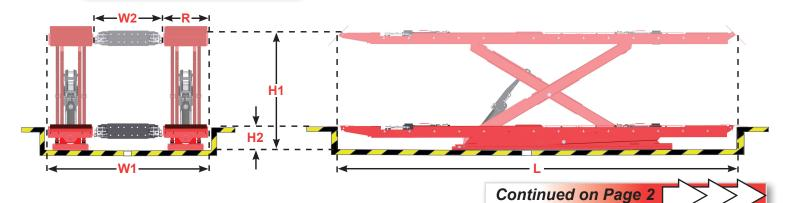
Site Specifications		
Floor Pocket Requirements	Refer to 7479-T for full details	
Power Requirements	208-230 VAC, single phase power, 26 Amp	
Air Supply Requirements	130-150 PSI (9-10.3 bar)	
Minimum Concrete Spec.	3 in. (76 mm) thick, 3000 PSI (20,700 kPA) rating	
Maximum Floor Slope	2 in. (51 mm) over 126 in. (3200 mm)	
Product Specifications		
Max. Vehicle Weight	10,000 lbs. (4500 kg)	
Max. Wheelbase		
General Service	167 in. (4241 mm)	
Two-Wheel Alignment	162 in. (4115 mm)	
Four-Wheel Alignment	158 in. (4013 mm)	
Alignment Height	All lock positions	
Min. Four-Wheel Alignment	88 in. (2235 mm)	
Lifting Speed	1 speed, 55 seconds	
Lowering Speed	2 speed, 25 seconds	

Site Specifications

MODEL FEATURES / DIMENSIONS

Feature	KFIS
6000-lb Swing Air Jacks (2)	Ø
Two-Speed Lowering	Ø
Fully Integrated Alignment	Ø
POWER SLIDE	Ø
INFLATION STATION	Ø

Dimension		
Outside Width (W1)	88.5 in. 2248 mm	
Inside Width (W2)	40 in. 1016 mm	
Length (L)	215.375 in. 5471 mm	
Runway Width (R)	24 in. 610 mm	
Raised Height (H1)	72 in. 1829 mm	
Depth (H2)	9.25 to 10.25 in. 235 mm to 260 mm	



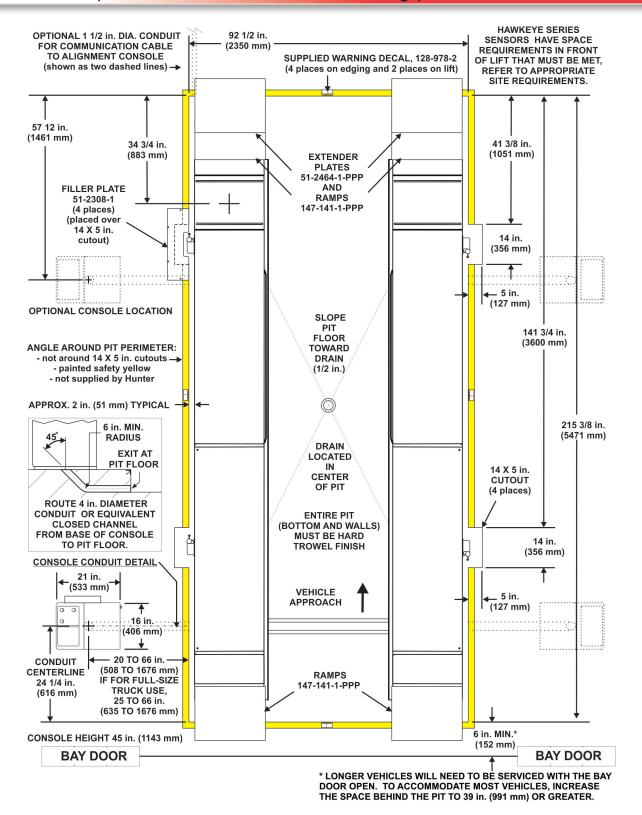
For lift rack information visit: www.hunter.com/lift-racks

For general inquiries visit: www.hunter.com or call 800-448-6848

For local contact visit: www.hunter.com/contact-hunter

HUNTEREngineering Company.

SPECIFICATIONS (Refer to 7479-T for construction drawings)



Dimensions shown are for end result. Tile thickness (if applicable) must be considered before pouring concrete.

*Non-standard positioning of control console is limited to a maximum space between console and rack of 5 1/2 feet (1676 mm) at the approach ramp end and 16 feet (4877 mm) at the turnplate end.