

Oil Pump System

312862J

ΕN

See pump and motor manuals (supplied) for important Safety and Warning information and installation, operation, and service instructions for those components.

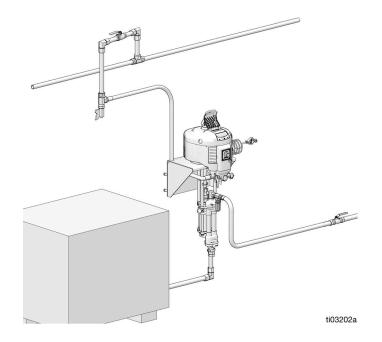
Not approved for use in explosive atmospheres or hazardous (classified) locations.

See page 2 for model information, including maximum working pressure and approvals.



Important Safety Instructions

Read all warnings and instructions in this manual before using the equipment. Be familiar with the proper control and usage of the equipment. Save these instructions.



Related Manuals

Find English manuals and any available translations at www.graco.com.

| English Manual Number | Description |
|-----------------------------|--|
| 311717 | Carbon Steel 1000cc Lower |
| 311825 | Dura-Flo [®] Lowers |
| 311826 | Dura-Flo Pumps |
| 311833 | Two-Ball NXT® 1000cc Pumps |
| 3A2023 | 4-Ball Lowers |
| 3A2024 | MR 4-Ball 3400/1500 and 3400/2000; LR 4-Ball 6500/2000 |



Models

| Packages With Data Trak | | | | | System Maximum Working Pressure | | |
|----------------------------|-----------------------|---------------------------------|-------------------|------------------|------------------------------------|-------------------|---------------------|
| · | | | | | Air | Fluid | |
| System Part No. | Sub Level Part No. | Pump | Air Motor Size | Lower Size | Floor or Wall Mount | psi (MPa, bar) | psi (MPa, bar) |
| 247890 | 24D592 | 6:1, Dura-Flo ∗ | NXT3400 | 1000 cc★ | | 100 (0.7, 7.0) | 620 (4.3, 43) |
| 247891 | 24D593 | 12:1, Dura-Flo† | NXT3400 | 580 cc◆ | | 100 (0.7, 7.0) | 1190 (8.2, 82) |
| 247983 | | 12:1, Dura-Flo, SST† | NXT3400 | 580 cc◆ | 255143 Wall | 100 (0.7, 7.0) | 1190 (8.2, 82) |
| 247894 | 24D595 | 10:1, Dura-Flo ∗ | NXT6500 | 1000 cc★ | | 100 (0.7, 7.0) | 1180 (8.1, 81) |
| 247895 | | 23:1, Dura-Flo† | NXT6500 | 580 cc◆ | | 75 (0.5, 5.2) | 1725 (11.9, 119) |
| Packages Without Data Trak | | | | | | | |
| 24D602 | 24J092 | 3.5:1, High-Flo | NXT3400 | 2000 cc * | | 100 (0.7, 7.0) | 350 (2.4, 24) |
| 24D603 | 24J091 | 4.5:1, High-Flo | NXT3400 | 1500 cc❖ | | 100 (0.7, 7.0) | 450 (3.1, 31) |
| 24D604 | 24D598 | 6:1, Dura-Flo | NXT3400 | 1000 cc★ | 255143 Wall | 100 (0.7, 7.0) | 620 (4.3, 43) |
| 24D605 | 24D599 | 12:1, Dura-Flo | NXT3400 | 580 cc◆ | | 100 (0.7, 7.0) | 1190 (8.2, 82) |
| 24D608 | 24D601 | 10:1, Dura-Flo | NXT6500 | 1000 cc★ | | 100 (0.7, 7.0) | 1180 (8.1, 81) |

[★] Carbon Steel 1000cc Lower, see **Related Manuals**, page 1.

2 312862J

[◆] Dura-Flo Lowers, see **Related Manuals**, page 1.

[†] Dura-Flo Pumps, see **Related Manuals**, page 1.

^{*} Two-Ball NXT $^{\scriptsize @}$ 1000cc Pumps, see **Related Manuals**, page 1.

^{❖ 4-}Ball Lowers, see **Related Manuals**, page 1.

[‡] MR 4-Ball 3400/1500 and 3400/2000; LR 4-Ball 6500/2000, see **Related Manuals**, page 1.

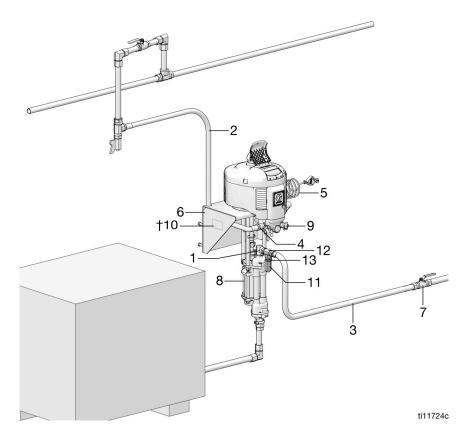
Recycling and Disposal

End of Product Life

At the end of a product's useful life, recycle it in a responsible manner.

Setup and Parts

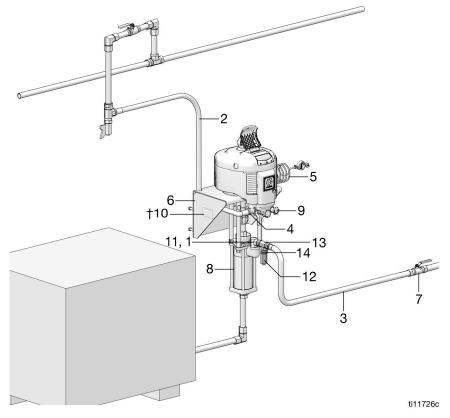
Models: 24D602, 24D603 - Wall Mount



| Ref. | Part | Description | Qty |
|------|--------|---|-----|
| 1 | 102806 | FITTING, union, adapter, 90 degree | 1 |
| 2 | 15B554 | • | 1 |
| 3 | 115042 | HOSE, fluid, coupled, 6 ft | 1 |
| 4 | 157785 | FITTING, air, swivel | 1 |
| 5 | 244524 | WIRE, ground, assembly, with clamp | 1 |
| 6 | 255143 | KIT, bracket, wall mounting | 1 |
| 7 | 512152 | VALVE, ball, 1 NPT(F) | 1 |
| 8 | 24J091 | PUMP, MR 4-ball, 3400/1500 (model 24D603) | 1 |
| | 24J092 | PUMP, MR 4-ball, 3400/2000 (model 24D602) | 1 |
| 9 | NXT011 | CONTROL, air integrated, locking | 1 |
| 10† | 247887 | CE identification label | 1 |
| 11 | 112174 | VALVE, Thermal relief | 1 |
| 12 | 500566 | TEE | 1 |
| 13 | C19653 | FITTING, bushing | 1 |

† **NOTE:** To comply with CE directives, the CE identification label must be affixed to the wall bracket, as shown. Permanently mark the date of assembly on the label.

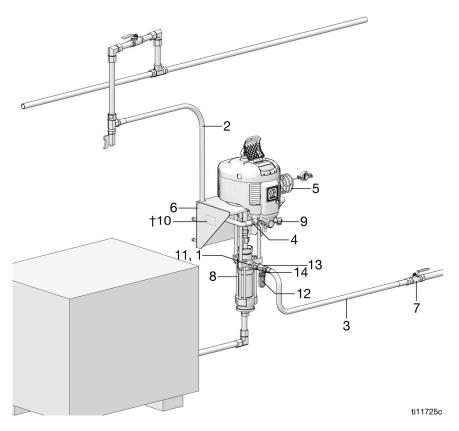
Models: 247890, 247894, 24D608 - Wall Mount



| Ref. | Part | Description | Qty |
|------|--------|---|-----|
| 1 | 102806 | FITTING, union, adapter, 90 degree | 1 |
| 2 | 15B554 | HOSE, air coupled, 48 in. | 1 |
| 3 | 115042 | HOSE, fluid, coupled, 6 ft | 1 |
| 4 | 157785 | FITTING, air, swivel | 1 |
| 5 | 244524 | WIRE, ground, assembly, with clamp | 1 |
| 6 | 255143 | KIT, bracket, wall mounting | 1 |
| 7 | 512152 | VALVE, ball, 1 NPT(F) | 1 |
| 8 | P06MCK | PUMP, DURAFLO, 3400/1000 (model 247890) | 1 |
| | 24D595 | PUMP, Dura-Flo, w/relief valve (model 247894) | 1 |
| | 24D601 | PUMP, Dura-Flo, w/relief valve (model 24D608) | 1 |
| 9 | NXT011 | CONTROL, air integrated, locking | 1 |
| 10† | 247887 | CE identification label | 1 |
| 11 | C19668 | FITTING, bushing, reducing | 1 |
| 12 | 113053 | VALVE, thermal relief (model 247894, 24D608) | 1 |
| | 102527 | VALVE, thermal relief (model 247890) | 1 |
| 13 | 500566 | TEE | 1 |
| 14 | C19653 | FITTING, bushing | 1 |

† **NOTE:** To comply with CE directives, the CE identification label must be affixed to the wall bracket, as shown. Permanently mark the date of assembly on the label.

Models: 247891, 247895, 247983, 24D604, 24D605 - Wall Mount



| Ref. | Part | Description | Qty | Ref. | Pa |
|------|--------|--|-----|----------------------|-------|
| 1 | 160022 | FITTING, union, adapter, straight | 1 | | NX |
| 2 | 15B554 | HOSE, air coupled, 48 in. | 1 | 10† | 247 |
| 3 | 115042 | HOSE, fluid, coupled, 6 ft | 1 | 11 | 116 |
| 4 | 157785 | FITTING, air, swivel | 1 | 12 | 113 |
| 5 | 244524 | WIRE, ground, assembly, with clamp | 1 | | 102 |
| 6 | 255143 | KIT, bracket, wall mounting | 1 | | |
| 7 | 512152 | VALVE, ball, 1 NPT(F) | 1 | 13 | 500 |
| 8 | P12MCD | • • | 1 | 14 | C1 |
| | P12MSA | , | 1 | † NOT identif | icati |
| | P23MCD | PUMP, Dura-Flo, 6500/580 (model 247895) | 1 | as sho the lab | |
| | P06LCK | PUMP, Dura-Flo, 3400/1000 (model 24D604) | 1 | | |
| | P12LCD | PUMP, Dura-Flo, 3400/580 (model 24D605) | 1 | | |
| 9 | NXT011 | CONTROL, air integrated, locking (models 247891, | 1 | | |

247983, 24D604, and 24D605)

| Ref. | Part | Description | Qty |
|------|--------|-------------------------------|-----|
| | NXT031 | CONTROL, air integrated, | 1 |
| | | locking (model 247895) | |
| 10† | 247887 | CE identification label | 1 |
| 11 | 116650 | COUPLING, 1 in. x 1 1/2 in. | 1 |
| 12 | 113053 | VALVE, thermal relief (models | 1 |
| | | 247891 and 24D605) | |
| | 102527 | VALVE, thermal relief (model | 1 |
| | | 24D604) | |
| 13 | 500566 | TEE | 1 |
| 14 | C19653 | FITTING, bushing | 1 |
| | | · · | |

† **NOTE:** To comply with CE directives, the CE dentification label must be affixed to the wall bracket, as shown. Permanently mark the date of assembly on the label.

6 312862J

California Proposition 65

CALIFORNIA RESIDENTS

WARNING: Cancer and reproductive harm – www.P65warnings.ca.gov.

Graco Standard Warranty

Graco warrants all equipment referenced in this document which is manufactured by Graco and bearing its name to be free from defects in material and workmanship on the date of sale to the original purchaser for use. With the exception of any special, extended, or limited warranty published by Graco, Graco will, for a period of twelve months from the date of sale, repair or replace any part of the equipment determined by Graco to be defective. This warranty applies only when the equipment is installed, operated and maintained in accordance with Graco's written recommendations.

This warranty does not cover, and Graco shall not be liable for general wear and tear, or any malfunction, damage or wear caused by faulty installation, misapplication, abrasion, corrosion, inadequate or improper maintenance, negligence, accident, tampering, or substitution of non-Graco component parts. Nor shall Graco be liable for malfunction, damage or wear caused by the incompatibility of Graco equipment with structures, accessories, equipment or materials not supplied by Graco, or the improper design, manufacture, installation, operation or maintenance of structures, accessories, equipment or materials not supplied by Graco.

This warranty is conditioned upon the prepaid return of the equipment claimed to be defective to an authorized Graco distributor for verification of the claimed defect. If the claimed defect is verified, Graco will repair or replace free of charge any defective parts. The equipment will be returned to the original purchaser transportation prepaid. If inspection of the equipment does not disclose any defect in material or workmanship, repairs will be made at a reasonable charge, which charges may include the costs of parts, labor, and transportation.

THIS WARRANTY IS EXCLUSIVE, AND IS IN LIEU OF ANY OTHER WARRANTIES, EXPRESS OR IMPLIED, INCLUDING BUT NOT LIMITED TO WARRANTY OF MERCHANTABILITY OR WARRANTY OF FITNESS FOR A PARTICULAR PURPOSE.

Graco's sole obligation and buyer's sole remedy for any breach of warranty shall be as set forth above. The buyer agrees that no other remedy (including, but not limited to, incidental or consequential damages for lost profits, lost sales, injury to person or property, or any other incidental or consequential loss) shall be available. Any action for breach of warranty must be brought within two (2) years of the date of sale.

GRACO MAKES NO WARRANTY, AND DISCLAIMS ALL IMPLIED WARRANTIES OF MERCHANTABILITY AND FITNESS FOR A PARTICULAR PURPOSE, IN CONNECTION WITH ACCESSORIES, EQUIPMENT, MATERIALS OR COMPONENTS SOLD BUT NOT MANUFACTURED BY GRACO. These items sold, but not manufactured by Graco (such as electric motors, switches, hose, etc.), are subject to the warranty, if any, of their manufacturer. Graco will provide purchaser with reasonable assistance in making any claim for breach of these warranties.

In no event will Graco be liable for indirect, incidental, special or consequential damages resulting from Graco supplying equipment hereunder, or the furnishing, performance, or use of any products or other goods sold hereto, whether due to a breach of contract, breach of warranty, the negligence of Graco, or otherwise.

FOR GRACO CANADA CUSTOMERS

The Parties acknowledge that they have required that the present document, as well as all documents, notices and legal proceedings entered into, given or instituted pursuant hereto or relating directly or indirectly hereto, be drawn up in English. Les parties reconnaissent avoir convenu que la rédaction du présente document sera en Anglais, ainsi que tous documents, avis et procédures judiciaires exécutés, donnés ou intentés, à la suite de ou en rapport, directement ou indirectement, avec les procédures concernées.

Graco Information

For the latest information about Graco products, visit www.graco.com.

For patent information, see www.graco.com/patents.

TO PLACE AN ORDER, contact your Graco distributor or call to identify the nearest distributor.

Toll Free Phone Number: 1-800-328-0211

All written and visual data contained in this document reflects the latest product information available at the time of publication.

Graco reserves the right to make changes at any time without notice.

Original instructions. This manual contains English. MM 312862

Graco Headquarters: Minneapolis International Offices: Belgium, China, Japan, Korea

GRACO INC. AND SUBSIDIARIES • P.O. BOX 1441 • MINNEAPOLIS MN 55440-1441 • USA Copyright 2008, Graco Inc. All Graco manufacturing locations are registered to ISO 9001.